#### **■** General Specifications

Description		ScanSnap SV600		
Scanner type		Over Head system, simplex scanning		
Scanning modes		Color, grayscale, monochrome, Automatic (color, grayscale, monochrome detection		
Image senso	r	Lens reduction optics / color CCD x 1		
Light source		(White LED + lens illumination) x 2		
Optical resol	ution	Horizontal scanning: 285 to 218 dpi, Vertical scanning: 283 to 152 dpi *1		
	Auto mode *3	"Better mode" or "Best mode": 3 seconds / page		
	Normal mode	Color / Grayscale: 150 dpi, Monochrome: 300 dpi 3 seconds / page *4		
Scanning speed	Better mode	Color / Grayscale: 200 dpi, Monochrome: 400 dpi 3 seconds / page *4		
(A3 landscape) *2	Best mode	Color / Grayscale: 300 dpi, Monochrome: 600 dpi 3 seconds / page *4		
	Excellent mode	Color / Grayscale: 600 dpi, Monochrome: 1,200 dp 3 seconds / page *4		
Document size		Automatically recognizes document size, A3(landscape), A4(landscape), A5(landscape), A6(landscape), B4(landscape), B5(landscape), B6(landscape), B6(landscape), Post card, Business card, Double Letter(landscape), Letter, Legal(landscape) and Customized size (Max: 432 x 300 mm (17.0 x 11.8 in.), Min: 25.4 x 25.4 mm (1 x 1 in.)) **5		
Document th	ickness	30 mm (1.18 in.) or less		
How to start scanning *6		Select one of the below.  1. Normal scan: Press "Scan" button for every page 2. Timed Interval Scanning (Timed Mode) 3. Page turning detection		
Interface *7		USB2.0 / USB1.1 (connector: B Type)		
Image processing functions		Deskew by text on document, Auto paper size detection, Auto image rotation, Auto color detection, Book image correction *s, Multiple document detection *9		
Magnification in vertical scanning (length)		±1.5%		
Power requirement		AC 100 to 240 V, 50 / 60 Hz		
Power consumption		Operating mode: 20 W or less Sleep mode: 2.6 W or less Auto Standby (Off) mode: 0.4 W		
Operation environment		Temperature: 5 to 35 °C (41 to 95 °F) Relative humidity: 20 to 80 % (Non-condensing)		
Dimensions (WxDxH)		210 x 156 x 383 mm		
Device weight		3 kg (6.613 lb)		
Environmental compliance		ENERGY STAR® / RoHS		
Driver		Specific driver (Does not support TWAIN / ISIS™)		

\*1 Optical resolution differs due to different scanning angle on the same document. \*2 Scanning speed may vary due to the system environment used. \*3 Switch between "Better mode" and "Best mode" depends on the length of the document. A4 (portrait): 200 dpi, A6 size or below: 300 dpi, \*4 Time between actual start of scanning (scanning pad) and finish scanning. \*5 For documents of thickness over 5 mm, the maximum document size is 400 x30 mm. \*6 When performing continuous scanning, time is needed for the scanning head to return to its original position. \*7 Compatible with USB3.0 port but connection will run as USB2.0 speed. \*8 Automatically correct distortion caused by the curve of an opened book or magazine. \*9 Digitize multiple documents by automatically cropping several documents in one scan.

# ■ Cleaning Materials

Description Part number		Remarks	
Cleaner F1	PA03950-0352	100 ml bottle For cleaning the glass, camera, lamp etc of the scanning head.	
Cleaning Wipe	PA03950-0419	1 pack (24 packets) Wet tissue with "cleaner F1". For cleaning the glass, camera, lamp etc of the scanning head.	

■ Software *1		Windows®	Mac OS		
	Driver *1 *2	ScanSnap Manager	ScanSnap Manager		
		ScanSnap Organizer	ScanSnap Organizer		
		ScanSnap Receipt	ScanSnap Receipt		
	Applications	CardMinder	CardMinder		
	Applications	ABBYY FineReader for ScanSnap™	ABBYY FineReader for ScanSnap™		
		Scan to Microsoft® SharePoint®	-		
		Nuance® Power PDF Standard	Nuance® PDF Converter for Mac		

\*1 TWAIN or ISIS™ applications cannot be used directly. \*2 Image file (JPEG, PDF and searchable PDF) can be generated by "One Touch". The function is operable with ScanSnap Manager (ScanSnap specific driver).

### ■ ScanSnap SV600 System Requirements

#### Windows<sup>®</sup>

Compatible operating systems		Windows® 10 (32-bit / 64-bit) *1	Windows <sup>®</sup> 8.1 / 8 (32-bit / 64-bit) *1	Windows® 7 (32-bit / 64-bit)		Windows® XP (32-bit) SP3 or later	
	ScanSnap Manager	Supported	Supported	Supported	Supported	Supported	
	ScanSnap Organizer	Supported	Supported	Supported	Supported	Supported	
	ScanSnap Receipt *10	Supported	Supported	Supported	Supported	Not supported	
Driver / Applications	CardMinder	Supported	Supported	Supported	Supported	Supported	
*2	ABBYY FineReader for ScanSnap™	*3	Supported	Supported	Supported	Supported	
	Scan to Microsoft® SharePoint®		Supported	Supported	Supported	Supported	
	Nuance® Power PDF Standard		Please refer to the website of Nuance Communications Inc. for latest support information.				
	CPU *5	Intel® Core™ i5 2.5 GHz or higher					
	Memory capacity *5	4 GB or more					
Hardware requirements	Display	1,024 x 768 pixels or higher 800 x 6		600 pixels or higher			
	Disk capacity *6	4.2 GB free hard disc space for installation					
	DVD-ROM drive	Required for installation *7					
	USB port *5 *8	USB 3.0*9 / USB 2.0 / USB 1.1					

#### Mac OS

Compatible operating systems		OS X v10.10	OS X v10.9 (Recommended: v10.9.5 or later)	OS X v10.8 (Recommended: v10.8.5 or later)	Mac OS X v10.7 (Recommended: v10.7.5 or later)	
	ScanSnap Manager	Supported	Supported	Supported	Supported	
	ScanSnap Organizer	Supported	Supported	Supported	Supported	
Driver /	ScanSnap Receipt *7	Supported	Supported	Supported	Supported	
Applications *1	CardMinder	Supported	Supported	Supported	Supported	
	ABBYY FineReader for ScanSnap™	Supported	Supported	Supported	Supported	
	Nuance® PDF Converter for Mac	Please refer to the website of Nuance Communications Inc. for latest support information.				
	CPU*3	Intel® Core™ i5 2.5 GHz or higher				
	Memory capacity*3	4 GB or more				
Hardware requirements	Display	1,024 x 768 pixels or higher				
	Disk capacity	2.6 GB or more of free hard disk space				
	DVD-ROM drive	Required for installation*4				
	USB port *3 *5	USB3.0*6 / USB2.0 / USB1.1				
*1 Please refer to the ScanSnap website for latest support information. *2 The ScanSnap device may not work if the						

\*1 Please refer to the ScanSnap website for latest support information. \*2 The ScanSnap device may not work if the connected computer does not meet these requirements. \*3 Scanning speeds may drop if recommended CPU, memor capacity and USB 1.1 requirements are not met. \*4 if you have no DVD-ROM drive, please visit the following website thitp://scansnap.nujitsuc.oru/ps-support/en/ \*5 ScanSnap operates on both USB 2.0 and USB 3.0 without any difference iperformance. \*6 Some computers do not recognize the ScanSnap when it is connected to a USB 3.0 port. In this case please use at USB 2.0 port. \*47 Available vs ScanSnap online update. \*5ystem requirements may change depending of

#### ■ Included items

<ul><li>AC cable</li></ul>	<ul> <li>Background Pad</li> </ul>	<ul> <li>Nuance<sup>®</sup> Power PDF Standard /</li> </ul>
<ul><li>AC adapter</li></ul>	<ul> <li>Set-up DVD-ROM</li> </ul>	Nuance® PDF Converter for Mac DVD-ROM
<ul> <li>USB cable</li> </ul>		<ul><li>Extenders (x2)</li></ul>

# ■ Option

	Description Part number		Remarks	
	Background Pad	PA03641-0052	Set in front of the scanner when scanning.  * One pad is bundled with the scanner.	
			* One pad is bundled with the scanner.	

This scanner is designed to digitize materials that can be reproduced lawfully, in accordance with applicable copyright regulations and other laws. ScanSnap users are responsible for how they use this scanner. It is imperative that ScanSnap users comply with all applicable local rules and laws, including, without limitation, copyright laws when using this scanner.

\*ABBYY and FineReader are trademarks of ABBYY Software, Ltd. which may be registered in some jurisdictions. ABBYY\* FineReader \*\* Engine \*CABBYY.\* CCR by ABBYY\* \*Evernote is a registered trademark or trademark of Evernote Corporation. \*\*Google Inc. \*\*Alrober \*Inc.\*\* Inc.\*\* In



# For more ScanSnap related information, visit our website at: http://scansnap.fujitsu.com/

A Safety Precautions

Be sure to carefully read all safety precautions prior to using this product and use this device as instructed.

Do not place this device in wet, moist, steamy, dusty or oily areas. Using this product under such conditions may result in electrical shock, fire or damage to this product.

©2015 PFU LIMITED Printed in some country 2015.8 U-110 AMN 50K1



# ScanSnap

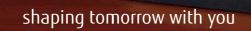
Simple, Speedy & Compact. From Paper to PDF in one touch!

# **Features**

- ▶ Minimize unevenness in image quality with "VI technology"
- ► Automatically cropping of several documents with "Multiple Document Detection"
- ▶ Shorten operating time with "Page Turning Detection"
- Correct distortion and curviness of books with "Book Image Correction"
- ▶ Various functions for making your daily work easier and simpler

# **Bundled software**

- ▶ Nuance® Power PDF Standard (Win), Nuance® PDF Converter for Mac (Mac)
- CardMinder (Win / Mac)



# A New Perspective on scanning ScanSnap sveod Digitize anything with ease

You can scan newspaper, magazines or books directly without cutting or damaging it.

# **Scan anything from business cards** to A3 size (landscape)\* documents

No more hassle to cut or fold documents larger than A4 size such as newspaper and magazines, simply position the documents and they can be scanned directly without anv extra effort.

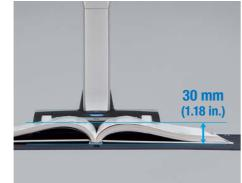
\*The maximum document size will be 400 x 300 mm when the thickness of the document is over 5 mm



# No problem in scanning thick documents\*


Not only books or magazines, but also documents with sticky notes can be scanned directly without any difficulty.

\*Maximum document thickness is 30 mm (1.18 in.)



# No need to worry about your delicate documents or books

With "VI technology", scanning can be performed without touching the document. You do not need to worry that documents such as crayon or oil paintings, pencil writings or photos will be damaged by touching.



# VI technology

(\*VI technology: Versatile Imaging technology)

Equipped with "VI technology" which combines Deep depth of field lens, CCD linear image sensor and High directivity LED lamp, SV600 is able to minimize unevenness in image quality and generate smooth image even scanning from a distance.




## Deep depth of field lens

Wide auto focus area (even the focusing distance has changed)

### **CCD** linear image sensor Produce steady images





Scan by moving the head

# **High directivity LED lamp**

# Maintain same brightness without affecting by the

# Convenient for book scanning

You can continuously scan multiple pages smoothly.

# | Page Turning Detection

Automatically detect when the page is turned.

### **Timed Mode**

- You can set the time to start scanning after the "Scan" button is pressed.
- (When continuous scanning) you can set the time interval before the next scanning to begin.

# Step 2

Book Image Correction – Automatically correct distortion caused by the curve of an opened book. You can confirm and fine tune the scanned images on the preview dialog after scanning.







Finger images scanned while suppressing the document can be corrected with ease.

**Quick Menu: Favorites** 

It can be easily customized



# Smooth operation with the assist of various functions

# **Quick Menu saves time**

of the document.



Even first-time ScanSnap user can master the functions by navigating through the Quick Menu. ScanSnap's Quick Menu automatically pops up after scanning to enable you to link the data to an application, quickly and easily. You do not have to remember any complicated procedures; just simply click the icon on screen.

# Scarts Cartificate

# Ouick Menu: Recommended

Icons of the recommended application is displayed in priority.

# **Automatically cropping of several documents** with "Multiple Document Detection"\*

With only one touch and one scan, the "Multiple Document Detection" function is able to crop several documents at the same time when positioning in the scanning area. You can save time and hassle by placing several business cards, photos, newspaper clippings and other documents at once and let SV600 does the cropping intelligently for you. **★**Up to 10 documents can be cropped automatically. At least 15 mm is needed between docur





# Fast start up time and scanning speed lead to time saving and efficiency

SV600's start up time is so guick; scanning is ready in only 3 seconds after switching on the scanner. Furthermore, less than 3 seconds are needed for scanning large A3 size documents. This high speed scanning let you enjoy stress free scanning.

# **Making ScanSnap Connect Application more convenient**

With ScanSnap Sync, whichever device you are on, you can use scanned data from either ScanSnap Organizer or the mobile app ScanSnap Connect Application. ScanSnap Sync automatically synchronizes scanned data between the two. This gives you more flexibility for data management regardless of your location.

★ScanSnap Sync is realized by utilizing a third party cloud service such as Google Drive, OneDrive and Dropbox. For the latest support information of cloud services, please visit the ScanSnap website

# Compact design that does not occupy much work space

SV600 is compact and you can use your work space efficiently as you only need space to place document when scanning. Unlike flatbed scanner, it will not occupy your valuable desk space all the time.

# Receipt software with multi-currency support-A few simple steps to digitize and manage the information on your receipts

ScanSnap Receipt allows you to easily scan and extract information from your receipts, and export the data for other accounting software. The sophisticated features within ScanSnap Receipt automatically support various languages and currencies.

\*Please visit the ScanSnap website for details on which languages and currencies are supported.