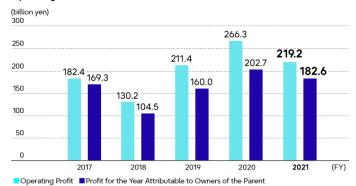
# Financial & Non-Financial Highlights

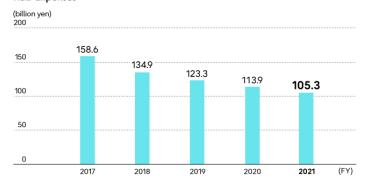
## ★ Indicators assured by third party

#### Revenue (billion yen) 4,500 4,098.3 4,000 3,952.4 3,857.7 3,586.8 3,589.7 3,500 3.000 0 2017 2018 2019 2020 2021 (FY)

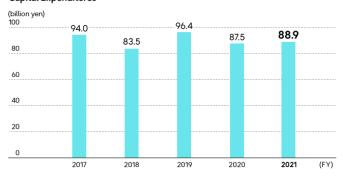
#### Operating Profit / Profit for the Year Attributable to Owners of the Parent



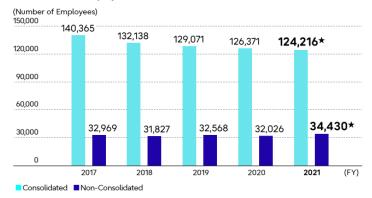
### **R&D Expenses**



### Capital Expenditures



### The Number of Employees



#### **Total Greenhouse Gas Emissions**

