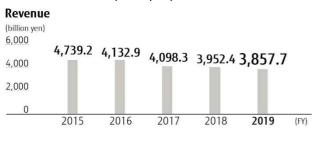
# **Financial & Non-Financial Highlights**

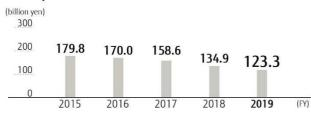


\* Indicators assured by third party

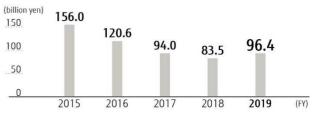
Operating Profit/ Profit for the Year Attributable to Owners of the Parent



### **R&D** Expenses



## **Capital Expenditures**



## The Number of Employees

180,000	156,515 15	55,069 1/	0.265		ala.
120,000		14	0,365 13	2,138 129	9,071*
60,000		33,095	32,969	31,827	32,568*
0	24,112	55,055	SEISUS	51,027	52,500
	2015	2016	2017	2018	2019 (FY)

### Trends in Total Greenhouse Gas Emissions

