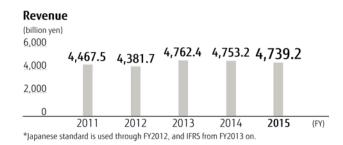
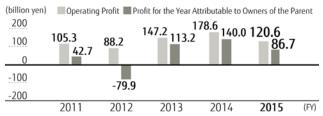
03 Top Message 04 The Fujitsu Group's CSR 50 With Our People 80 With Our Stakeholders 110 Fujitsu Group Profile 112 Financial & Non-Financial highlights 114 Third Party Verification Report 117 GRI Guideline Comparison Table

29 Management Systems 100 Community Involvement 113 Editorial Policy

# Financial & Non-Financial Highlights

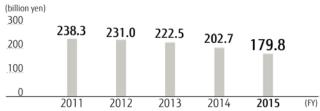


# Operating Profit/ Profit for the Year Attributable to Owners of the Parent



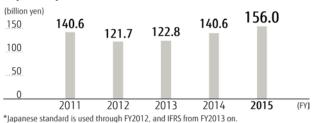
<sup>\*</sup>Japanese standard is used through FY2012, and IFRS from FY2013 on.

#### **R&D Expenses**

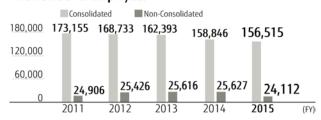


\*Japanese standard is used through FY2012, and IFRS from FY2013 on.

## **Capital Expenditures**



### The Number of Employees



#### Trends in Expenses and Economic Benefits

