Hints to navigating the Spare Parts
Portal



Fujitsu Client Computing Devices
Technical Support Document

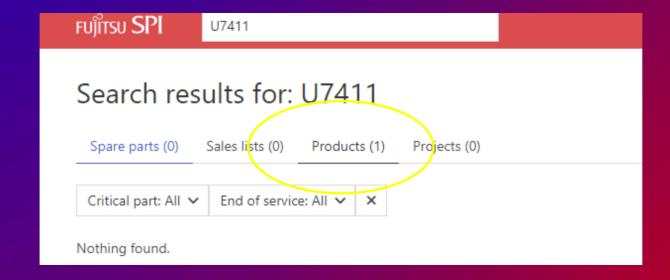


Hints to navigating the Spare Parts Portal

1. Search for the model of your Notebook, Desktop, or Workstation here

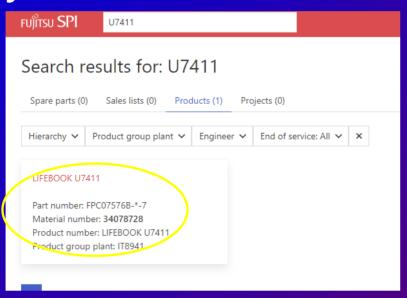


2. Select 'Products'

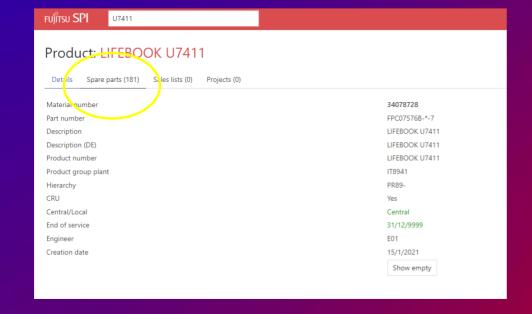




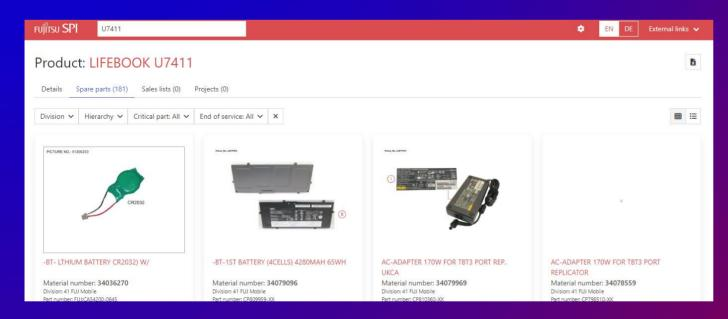
3. Click on your model name



4. Select Spare Parts



5. You will be presented with a list of spare parts available for purchase for the model requested.





To procure Spare Parts within Australia or New Zealand please contact > response.centre@fujitsu.com