

Fujitsu Product Carbon Footprint (PCF) Information Sheet FUJITSU Display B27-9 TS FHD

Fujitsu's Environmental Philosophy and Mission


Environmental sustainability has always formed a core part of Fujitsu's business. From the adoption of park-style design for our factory in Kawasaki in 1935 to today's ambitious Fujitsu Group Environmental Action Plan, sustainability is a key to every stage of our end to end ICT services. Significant climate change and declining biodiversity are just two of many serious environmental issues that continue to escalate on a global scale. Furthermore, with the world's population now more than 7 billion, there are rising concerns about a shortage of food, water, energy and other resources. As a global ICT company, Fujitsu can create new value and transforms business and society. The Fujitsu Group is committed to helping resolve global environmental issues through the power of ICT.

There are further activities from Fujitsu regarding climate change. Mid/long term vision and further activities are visible on the internet.

http://www.fujitsu.com/global/about/environment/approach/vision/



Estimated Product Carbon Footprint (PCF)

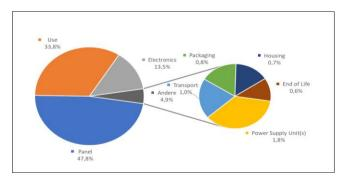


Greenhouse Gas (GHG) Emissions (percentage of total)

Life cycle phases can be grouped into five categories which includes Raw Material, Assembly, Transport/Distribution, Use and Disposal/Recycling (End of Life).

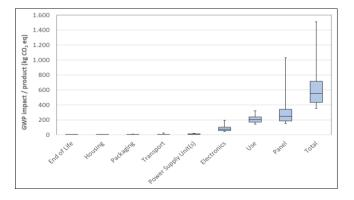
All estimates of carbon footprint are uncertain. To reflect the uncertainty, Fujitsu reports the 5th and 95th percentile of carbon footprint.

The information provided here was calculated using the PAIA tool. The values shows the carbon footprint for the specification listed under assumptions table further below and represents the life cycle of an industry average computer.



GHG Emission (kg CO₂ eq)

The uncertainty of product carbon footprint is shown below. The uncertainty can be quite large. The calculation of absolute and comparable values for all the impacted categories of a life cycle analysies and especially for product carbon footprint during the entire life cycle of a product is not possible especially for the intention of a product-to-product comparison. Nevertheless, Fujitsu has attained a good transparency concerning CO₂eq emissions along the entire value chain of the product in order to identify the potential for additional reduction of emissions.



Fujitsu Product Carbon Footprint (PCF) December 2020



Assumptions of calculating product carbon footprint	Generated date:	December 2020	
Life time of product (years)	10		
Use location	EU		
Assembly location	CN		
Use energy demand (Yearly TEC) (in kWh)	39,62		
Product weight (in kg)	7,56		
Screen Size (in inch)	27		

Fujitsu uses PAIA (Product Attribute to Impact Algorithm) to perform product carbon footprints. PAIA is a streamlined LCA tool developed by MIT's Materials System Laboratory. It takes into consideration important attributes of the product which can be correlated to activities in order to calculate the product carbon footprint. PAIA estimates the carbon footprint of different PC products. The PAIA tool is not released for use by public. Results shown here are subject to change as tool is updated. This document is only valid in connection with "THE ECO DECLARATION" of the specific product.

Contact Fujitsu Technology Solutions GmbH Mies-van-der-Rohe-Straße 8 80807 Munich Germany All rights reserved, including intellectual property rights. Technical data subject to modifications and delivery subject to availability. Any liability that the data and illustrations are complete, actual or correct is excluded. Designations may be trademarks and/ or copyrights of the respective manufacturer, the use of which by third parties for their own purposes may infinge the rights of such owner. For further information see ts.fujitsu.com/terms_of_use.html © Fujitsu, December 2020