

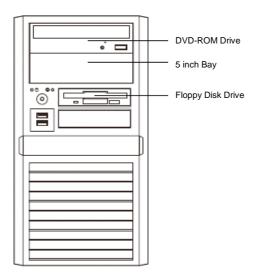
PRIMERGY®

System Configuration and Order-information Guide

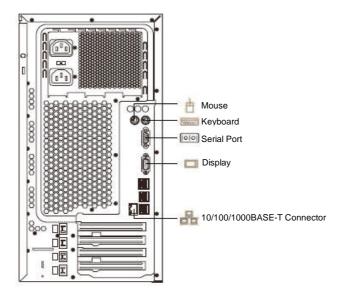
ECONEL 100 S2

March 2009

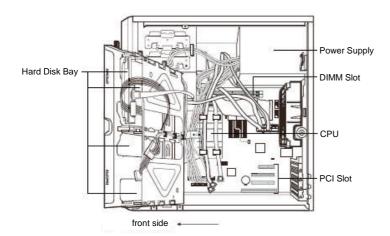
Front View



Back View



Inside View



Instruction

This document contains basic product and configuration information that will enable you to configure your system.

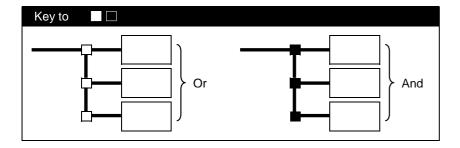
Only these tools will ensure a fast and proper configuration of your PRIMERGY server.

You can configure your individual PRIMERGY server in order to meet your specific requirements.

Please follow the lines. If there is a junction, you can choose which way or component you would like to take.

Go through the configurator by following the lines from the top to the bottom.

The color of the junction means as follows.



Data Sheet

Туре		Mono-Processor Tower Server						
Model		3.5inch SATA model						
Base Unit	Pentium® E2200(2.20GHz)	PGUE1026B						
0.001	Celeron® 430(1.80GHz)	PGUE1021B2						
CPU	Frequencies	Intel® Xeon® E3120(3.16GHz) *5 / E3110(3GHz) *6 / Intel® Core [™] 2 Duo E7300(2.66GHz) *7 / Intel® Pentium® E2200(2.20GHz) / Intel® Celeron® 430(1.80GHz)						
	Second-Level-Cache	6MB (Intel® Xeon® E3120(3.16GHz) / E3110(3GHz)) / 3MB (Intel® Core [™] 2 Duo E7300(2.66GHz)) / 1MB (Intel® Pentium® E2200(2.20GHz)) / 512KB (Intel® Celeron® 430(1.80GHz))						
	Number of processors	1 (max. 1)						
Number of cores		2 per processor (Intel® Xeon® E3120(3.16GHz) / E3110(3GHz) / Intel® Core [™] 2 Duo E7300(2.66GHz) / Intel® Pentium® E2200(2.20GHz)) / 1 per processor (Intel® Celeron® 430(1.80GHz))						
Front-Side-E	Bus	1333MHz (Intel® Xeon® E3120(3.16GHz) / E3110(3GHz)) / 1066MHz (Intel® Core [™] 2 Duo E7300(2.66GHz) / 800MHz (Intel® Pentium® E2200(2.20GHz) / Intel® Celeron® 430(1.80GHz))						
Chipset		Intel® 3200						
TPM (Truste	ed Platform Module)	standard (onboard) *8						
Memory	Standard	1GB (1GB ECC DDR2 SDRAM DIMM x 1)						
	Maximum *1	8GB (2GB ECC DDR2 SDRAM DIMM x 4)						
Graphics Controller		ATI ES1000, VRAM : 32MB (PCI)						
Resolution *	2	640x480/800x600/1024x768/1280x1024 dot						
Internal Bay		4						
3.5 inch	Available HDD *3	3.5inch, SATA, 7.2krpm, 80.0GB (PG-HDE87A)						
HDD		3.5inch, SATA, 7.2krpm, 160.0GB (PG-HDE67A)						
(SATA)		3.5inch, SATA, 7.2krpm, 500.0GB (PG-HDE57A)						
	Maximum *3	2.0TB (500.0GB x 4)						
Internal Bay	s 5inch	2 (1 free bay)						
DVD-ROM		Max 16 DVD-ROM / Max 40 CD-ROM (SATA)						
PCI Slots	PCI Express (x8) [x8]	1						
	PCI Express (x4) [x8]	1						
	PCI Express (x1) [x8]	1						
	PCI (32bit/33MHz) [3.3V]	1						
RAID	()	Software RAID						
	ace (onboard)	SATA x 4ports						
Internal FDE		3.5inch (1.44MB/720KB)						
	erface (onboard)	1 port (1000BASE-T/100BASE-TX/10BASE-T)						
Interfaces		Display (Analog RGB), Serial Port (D-SUB 9pins)						
		Parallel Port (optional, D-SUB 25pins) (1 when Parallel Port (PG-PP08) is applied.)						
0		Keyboard (PS/2type Mini DIN 6pins), Mouse (PS/2type Mini DIN 6pins), USB x 9 (ver. 2.0) (Internal : x 1,External : x 8) ServerView (standard)						
	agement Software							
Power suppl	•	AC 100-127V (50/60Hz) / AC 200-240V (50/60Hz) x 1 (max. 1) 178W /640.8kJ/h (max.)						
	Power consumption	1/ovv /o4u.okJ/n (max.)						
Dadinada : 15	Redundant power supply	•						
Redundant Fan								
Dimensions (mm)		203 (W) x 386 (D) x 390 (H)						
Weight Environmental Conditions		16.2kg (max.)						
		Temperature10-35°C / Humidity 20-80% (non condensing)						
OS Support	⁻ 4	Windows Server® 2008 Standard (32-bit) / Windows Server® 2008 Standard (64-bit)						
		Windows Server® 2003 R2, Standard Edition (SP2) / Windows Server® 2003, Standard Edition (SP2)						
		Windows Server® 2003 R2, Standard x64 Edition (SP2) / Windows Server® 2003, Standard x64 Edition (SP2)						
		Windows® Small Business Server 2003 R2 (SP2) / Windows® Small Business Server 2003 (SP2)						
		Red Hat Enterprise Linux ES (v.4 for x86) *9 / Red Hat Enterprise Linux 5 (for x86) *9 *10						
		Red Hat Enterprise Linux ES (v.4 for EM64T) *9 / Red Hat Enterprise Linux 5 (for Intel64) *9 *10						
Attached too	ol (Standard)	ServerStart (Setup Support tool) *11						

- *1. Available memory capacity will be changed by the type of OS. Please find more details in Notes[Memory OS Compatibility List].
- * 2. Resolution is determined by functions of the display monitor and OS.
- * 3. HDD capacity is calculated according to the formulas 1GB=1000 3 byte and 1TB=1000 4 byte.
- *4. Drivers for Linux are not attached. Please download and use drivers of the following URL.

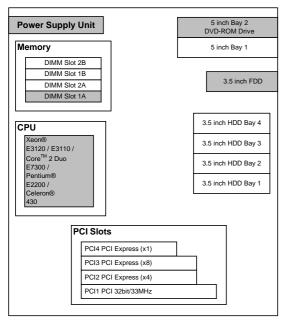
http://www.fujitsu.com/global/services/computing/server/ia/driver/

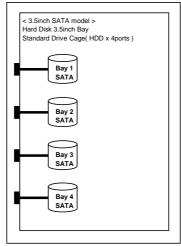
- *5. CPU Conversion kit: Pentium E2200(2.20GHz) -> Xeon E3120(3.16GHz) (PGBFU50L) is available for upgrading to Intel® Xeon® E3120(3.16GHz).
- *6. CPU Conversion kit: Pentium E2200(2.20GHz) -> Xeon E3110(3GHz) (PGBFU50K) is available for upgrading to Intel® Xeon® E3110(3GHz).
- *7. CPU Conversion kit: Pentium E2200(2.20GHz) -> Core 2 Duo E7300(2.66GHz) (PGBUFU50P) is available for upgrading to Intel® Core™ 2 Duo E7300(2.66GHz).
- *8. TPM is available for BitLocker $^{\text{TM}}$ Drive Encryption of Windows Server® 2008.
- * 9. Regarding supported kernel versions of Linux, please refer to the following list.

http://www.fujitsu.com/downloads/PRMRGY/linux-os-kernel-compatibility-list.pdf

- *10. VM (Virtual Machine) function is not supported.
- *11. ServerStart doesn't support Linux.
- *. Noise level is 21dB.

Configuration Diagram





Mountable I/O Options

[3.5inch SATA model]

				PCI Slot					
				1	2	3	4		
	Mountable Cards		Bus	PCI	PCI Express				
Mount Priority				32bit/	x4	x8	x1	Max No.of Mount	Remarks
				33MHz	lane	lane	lane		
				Full Height					
				3.3V	x8 socket				
High	SAS RAID Ctrl w/ Cable (8ports / 256MB / without BBU)	PG-248BC	PCI Express (x4)		-	[1]	-	1	Internal array
	Eth. Ctrl 1x1Gbit PCI 1000-BASE-T	PG-1853	PCI/32bit	[1]	-	-	-	1	No AFT/ALB Support
	Eth. Ctrl 1x1Gbit PCI-E 1000-BASE-T	PG-285	PCI Express (x1)	-	[1]	-	-	1	No AFT/ALB Support
Low	Parallel Port	PG-PP08	-	-	1	-	[1]	1	

^{* [}n] : Installation Priority

Notes on SATA HDD

- 1. ECONEL 100 S2 (3.5inch SATA model) can be used on a small scale without frequent data access about eight hours a day, for five years.
- 2. If you would like to use server 24 hours a day, every day, or for database with frequent data access, or for mission-critical tasks which require high reliability, please purchase another SAS model.
- 3. Please backup data on a regular basis to prevent loss of data.
- 4. Dump function of Linux is not available for ECONEL 100 S2 (3.5inch SATA model). If you would like to use dump function of Linux, please purchase another SAS model.

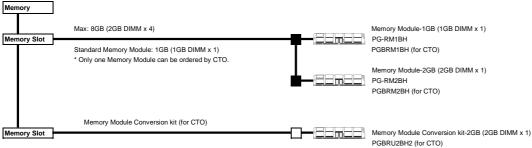
Connection Table

*CPU Conversion kit (available only as a Configure To Order (CTO) option; no separate shipment is possible)

Туре	Product ID	Remarks				
CPU Conversion kit:	PGBFU50L	Intel® Pentium® E2200(2.20GHz/1MB) -> Intel® Xeon® E3120(3.16GHz/6MB)				
Pentium E2200(2.20GHz)		Convert the CPU installed as standard in the base unit to the other.				
-> Xeon E3120(3.16GHz)		(Note: This option can be ordered only as coupled with the base unit.				
(for CTO)		A separate shipment is not possible.)				
CPU Conversion kit:	PGBFU50K	Intel® Pentium® E2200(2.20GHz/1MB) -> Intel® Xeon® E3110(3GHz/6MB)				
Pentium E2200(2.20GHz)		Convert the CPU installed as standard in the base unit to the other.				
-> Xeon E3110(3GHz)		(Note: This option can be ordered only as coupled with the base unit.				
(for CTO)		A separate shipment is not possible.)				
CPU Conversion kit:		Intel® Pentium® E2200(2.20GHz/1MB) -> Intel® Core [™] 2 Duo E7300(2.66GHz/3MB)				
Pentium E2200(2.20GHz)	PGBUFU50P	Convert the CPU installed as standard in the base unit to the other.				
-> Core 2 Duo E7300(2.66GHz)		(Note: This option can be ordered only as coupled with the base unit.				
(for CTO)		A separate shipment is not possible.)				

^{*}Components installed as standard configuration marked in grey.

[:] cannot be installed



- *. Notes on installing memory
- 1. Memory is installed by one or more DIMMs.
- 2. The memory capacities of the slots should be in ascending order in the following sequence: 1A -> 1B -> 2A -> 2B
- 3. Available memory capacity depends on the type of OS and some memory area is used for PCI resource management.

The following table shows installed memory capacity and available memory capacity.

os	Installed Memory Capacity	Available Memory Capacity		
Windows Server® 2008 Standard (32-bit) Windows Server® 2003 R2, Standard Edition (SP2)	~2.0GB	Same as installed memory capacity		
Windows Server® 2003, Standard Edition (SP2) Windows® Small Business Server 2003 R2 (SP2) Windows® Small Business Server 2003 (SP2)	2.0GB~4.0GB	2.0GB *1		
Windows Server® 2008 Standard (64-bit) Windows Server® 2003 R2, Standard x64 Edition (SP2) Windows Server® 2003, Standard x64 Edition (SP2) Red Hat Enterprise Linux ES (v.4 for x86) Red Hat Enterprise Linux ES (v.4 for EM64T) Red Hat Enterprise Linux ES (v.4 for Intel64)	~8.0GB	Same as installed memory capacity		

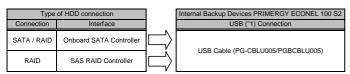
- *1. If installed memory capacity is more than 2.0GB, it is necessary to set "PAE (Physical Address Extension)" of OS. The following (1) and (2) are the ways to set "PAE" of OS, and Fujitsu recommends (1).
- (1) Set "PAE" of OS.

Regarding setting "PAE" of OS, please refer to website of Microsoft.

- (2) Set "DPE (Data Execution Prevention)" of CPU.
- If "DPE" of CPU is set as "available" by executing the following procedure, "PAE" of OS is set automatically.
- [1] Execute "BIOS setup utility".
- [2] Select "Advanced" menu.
- [3] Select "Advanced Processor" submenu.
- [4] Set "NX Memory Protection" as "Enabled".

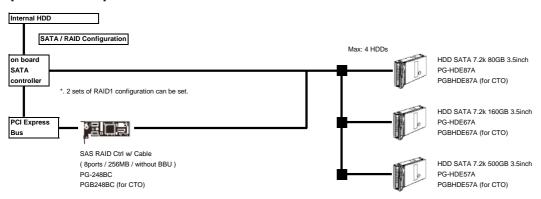
Connecting Internal HDD and Internal Backup Devices

If you would like to order internal HDD and internal backup devices, please order optional cards/cables according to the following table

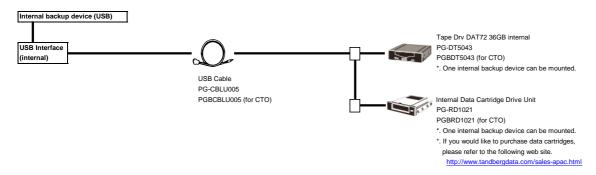


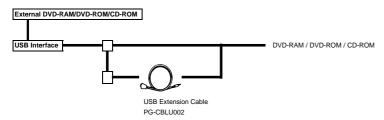
("1) USB Backup Devices: PG-DT5043/PG-RD1021


[3.5inch SATA model]




*. RAID 0/1/1+0/5/6 configuration can be set.









Specifications are subject to change without notice. For the latest detailed information, contact your local representative.

All brand names and product names are trademarks and registered trademarks of their respective holders.

©2008 Fujitsu Limited. All rights reserved. Printed in Japan.