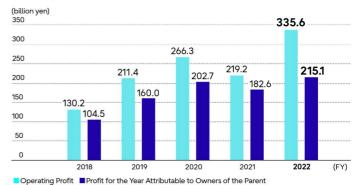
Financial & Non-Financial Highlights

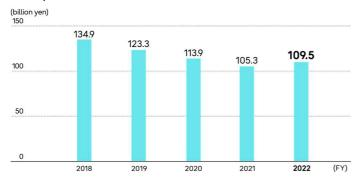
★ Indicators assured by third party

Revenue (billion yen) 4,000 3,952.4 3,857.7 3,589.7 3,586.8 3,000 2018 2019 2020 2021 2022 (FY)

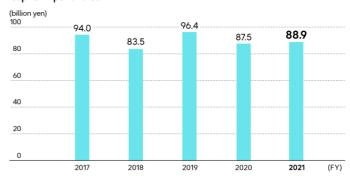
Operating Profit / Profit for the Year Attributable to Owners of the Parent



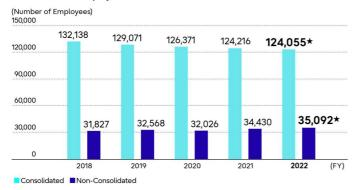
R&D Expenses



Capital Expenditures



The Number of Employees



Total Greenhouse Gas Emissions

